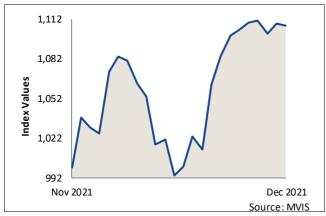


### **MVIS ANNOUNCES BEST PERFORMING INDICES IN DECEMBER 2021**

**Frankfurt (3 January 2022)** – MV Index Solutions GmbH (MVIS\*) today announced the top two performing MVIS/BlueStar Indices during December 2021 for the following index categories: Hard Assets/Sector/Thematic Indices, Country Indices, Australia Indices, Bond Indices and CryptoCompare Digital Assets Indices.

#### **Hard Assets, Sector and Thematic Indices**

# BlueStar Europe Travel and Vacation (BETORNTR) Month-To-Date Performance: 10.75%



The Index is licensed.

# MVIS Global Rare Earth/Strategic Metals (MVREMXTR) Year-To-Date Performance: 82.78%



The Index is licensed.

### **Country Indices**

# MVIS Mexico (MVMEXTR) Month-To-Date Performance: 10.68%



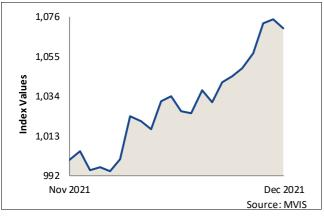
### Solactive-BlueStar Israel Domestic Exposure (IDEINTR) Year-To-Date Performance: 49.96%





#### **Australia Indices**

### MVIS Australia Resources (AUD) (MVMVRTR) Month-To-Date Performance: 7.02%



The Index is licensed.

### MVIS Australia Banks (AUD) (MVMVBTR) Year-To-Date Performance: 30.99%



The Index is licensed.

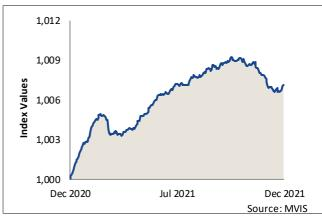
#### **Bond Indices**

### BlueStar Israel Government USD Bond (BIGUBND) Month-To-Date Performance: 0.40%



The Index is licensed.

# MVIS US Investment Grade Floating Rate (MVFLTR) Year-To-Date Performance: 0.71%

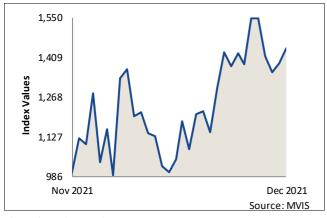


The Index is licensed.



### **CryptoCompare Digital Assets Indices**

# MVIS CryptoCompare Polygon VWAP Close (MVMATICV) Month-To-Date Performance: 44.20%



The Index is licensed.
All index values are rebased to 1,000. Data as of 31 December 2021.

# MVIS CryptoCompare Polygon VWAP Close (MVMATICV) Year-To-Date Performance: 15114.80%



The Index is licensed.

MVIS Indices are licensed to underlie financial products. Detailed information can be found under licensing on our website.

#### **Media Contact**

Eunjeong Kang, MV Index Solutions +49 (0)69 4056 695 38 media-enquiries@mvis-indices.com

#### **Note to Editors:**

MV Index Solutions GmbH (MVIS®) develops, monitors and licenses the MVIS Indices, a selection of focused, investable and diversified benchmark indices which are especially designed to underlie financial products. MVIS Indices cover several asset classes, including hard assets and international equity markets as well as fixed income markets. Approximately USD 32.45 billion in assets under management are currently invested in financial products based on MVIS Indices. MVIS is a VanEck company.