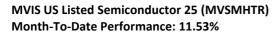
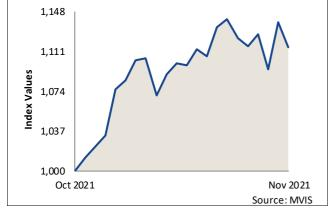


# **MVIS ANNOUNCES BEST PERFORMING INDICES IN NOVEMBER 2021**

**Frankfurt (1 December 2021)** – MV Index Solutions GmbH (MVIS<sup>®</sup>) today announced the top two performing MVIS/BlueStar Indices during November 2021 for the following index categories: Hard Assets/Sector/Thematic Indices, Country Indices, Australia Indices, Bond Indices and CryptoCompare Digital Assets Indices.

#### Hard Assets, Sector and Thematic Indices





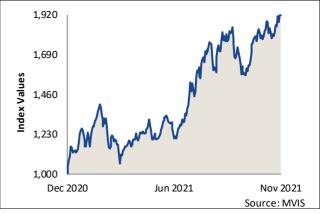
The Index is licensed.

## **Country Indices**

### MVIS United Arab Emirates (MVARETR) Month-To-Date Performance: 6.46%

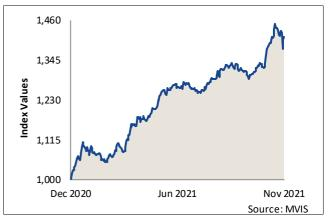


MVIS Global Rare Earth/Strategic Metals (MVREMXTR) Year-To-Date Performance: 91.81%



The Index is licensed.

#### MVIS United Arab Emirates (MVARETR) Year-To-Date Performance: 41.17%

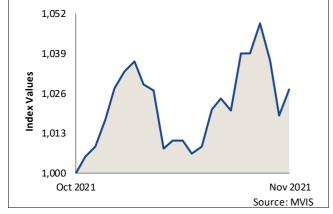




## **PRESS RELEASE**

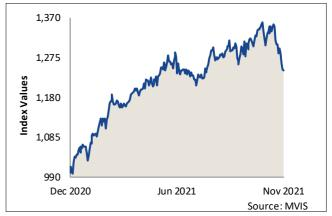
## **Australia Indices**

#### MVIS Australia A-REITs (AUD) (MVMVATR) Month-To-Date Performance: 2.74%



The Index is licensed.

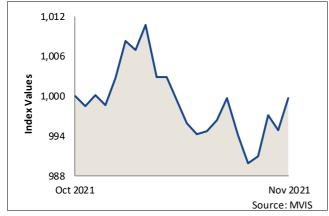
## MVIS Australia Banks (AUD) (MVMVBTR) Year-To-Date Performance: 24.54%



The Index is licensed.

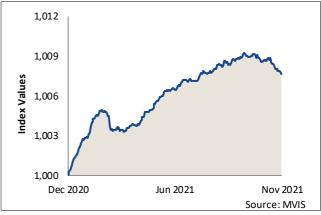
### **Bond Indices**

MVIS Moody's Analytics US Invt Grade Corp. Bond (MVCI) Month-To-Date Performance: -0.03%



The Index is licensed.

MVIS US Investment Grade Floating Rate (MVFLTR) Year-To-Date Performance: 0.77%



The Index is licensed.

Press Release/ Page 2

## **PRESS RELEASE**



## **CryptoCompare Digital Assets Indices**

MVIS CC Avalanche VWAP Close (MVAVAXV) Month-To-Date Performance: 94.79%



All index values are rebased to 1,000. Data as of 30 November 2021.

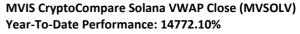
MVIS Indices are licensed to underlie financial products. Detailed information can be found under <u>licensing</u> on our website.

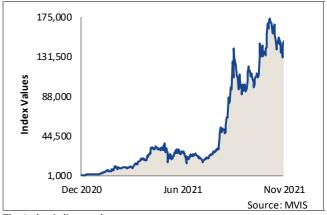
#### Media Contact

Eunjeong Kang, MV Index Solutions +49 (0)69 4056 695 38 media-enquiries@mvis-indices.com

#### Note to Editors:

MV Index Solutions GmbH (MVIS<sup>®</sup>) develops, monitors and licenses the MVIS Indices, a selection of focused, investable and diversified benchmark indices which are especially designed to underlie financial products. MVIS Indices cover several asset classes, including hard assets and international equity markets as well as fixed income markets. Approximately USD 33.59 billion in assets under management are currently invested in financial products based on MVIS Indices. MVIS is a VanEck company.





The Index is licensed.