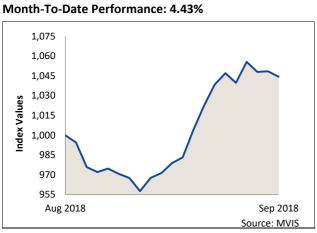


MVIS® ANNOUNCES BEST PERFORMING INDICES SEPTEMBER 2018

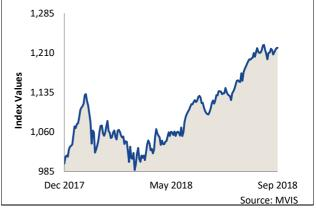
Frankfurt (1 October 2018) – MV Index Solutions (MVIS®) today announced the top performing MVIS Indices during September 2018 for the following index categories: MVIS Hard Assets/Sector Indices, MVIS Country Indices, MVIS Australia Indices, MVIS Bond Indices and MVIS CryptoCompare Digital Assets Indices.

MVIS Hard Assets and Sector Indices



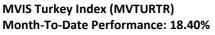
MVIS Global Steel Index (MVSLXTR)

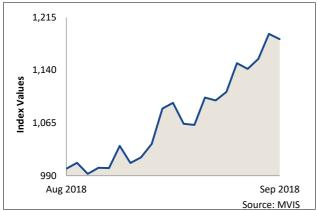
MVIS US Listed Retail 25 Index (MVRTHTR) Year-To-Date Performance: 21.95%



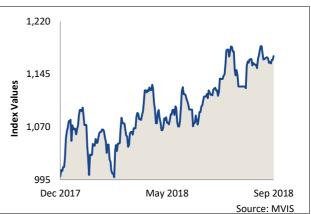
The Index is licensed.

MVIS Country Indices





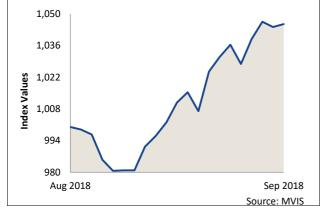
MVIS Qatar Index (MVQATTR) Year-To-Date Performance: 17.07%





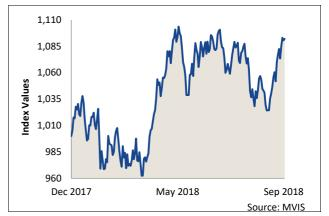
MVIS Australia Indices

MVIS Australia Resources Index (AUD) (MVMVRTR) Month-To-Date Performance: 4.55%



The Index is licensed.

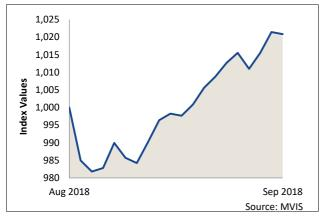
MVIS Australia Resources Index (AUD) (MVMVRTR) Year-To-Date Performance: 9.20%



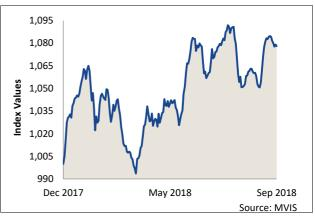
The Index is licensed.

MVIS Bond Indices

MVIS EM Sovereign Bond Index (Local FX) (MVEMSL) Month-To-Date Performance: 2.09%



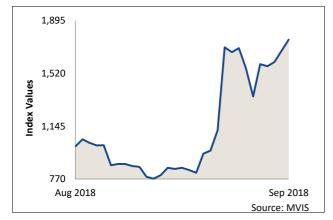
MVIS Altman N. Am. Distressed Bond Index (MVRCDI) Year-To-Date Performance: 7.80%





MVIS CryptoCompare Digital Assets Indices

MVIS CryptoCompare Ripple Index (MVXRP) Month-To-Date Performance: 76.03%



All index values are rebased to 1000. Data as of 30 September 2018.

MVIS Indices are licensed to underlie financial products. Detailed information can be found under licensing on our website.

Contact

Nibha Manandhar, MV Index Solutions +49 (0)69 4056 695 22 media-enguiries@mvis-indices.com

Note to Editors:

MV Index Solutions (MVIS[®]) develops, monitors and licenses the MVIS Indices, a selection of focused, investable and diversified benchmark indices. The indices are especially designed to underlie financial products. MVIS Indices cover several asset classes, including equity, fixed income markets and digital assets and are licensed to serve as underlying indices for financial products. Approximately USD 14.27 billion in assets under management are currently invested in financial products based on MVIS Indices.

MV Index Solutions is a VanEck® Company.

MVIS CryptoCompare Bitcoin Index (MVBTC) Year-To-Date Performance: -52.62%

