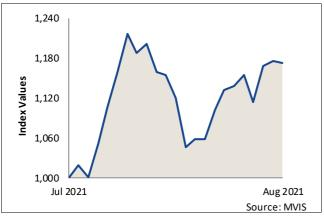


### **MVIS ANNOUNCES BEST PERFORMING INDICES IN AUGUST 2021**

**Frankfurt (1 September 2021)** – MV Index Solutions GmbH (MVIS\*) today announced the top two performing MVIS/BlueStar Indices during August 2021 for the following index categories: Hard Assets/Sector/Thematic Indices, Country Indices, Australia Indices, Bond Indices and CryptoCompare Digital Assets Indices.

#### **Hard Assets, Sector and Thematic Indices**

# MVIS Global Digital Assets Equity (MVDAPPTR) Month-To-Date Performance: 17.25%



The Index is licensed.

# MVIS Global Rare Earth/Strategic Metals (MVREMXTR) Year-To-Date Performance: 82.27%



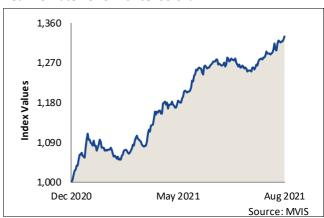
The Index is licensed.

#### **Country Indices**

# MVIS Thailand (MVTHATR) Month-To-Date Performance: 10.93%



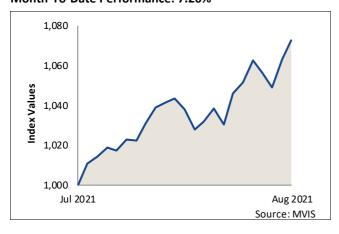
### MVIS United Arab Emirates Index (MVARETR) Year-To-Date Performance: 33.01%



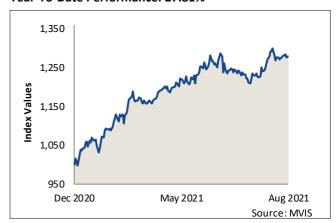


#### **Australia Indices**

# MVIS Australia Small-Cap (AUD) (MVIDDTR) Month-To-Date Performance: 7.26%



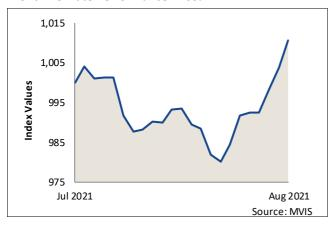
#### MVIS Australia Banks (AUD) Index (MVMVBTR) Year-To-Date Performance: 27.81%



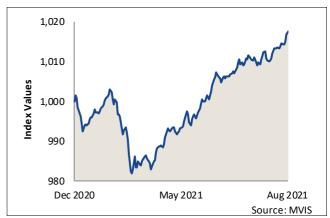
The Index is licensed.

#### **Bond Indices**

### MVIS EM Sovereign Bond (Local FX) (MVEMSL) Month-To-Date Performance: 1.05%



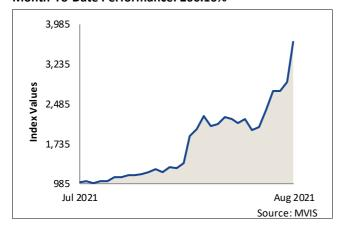
# MVIS EM Corporate Bond (USD&EUR) Index (MVEMCD) Year-To-Date Performance: 1.76%



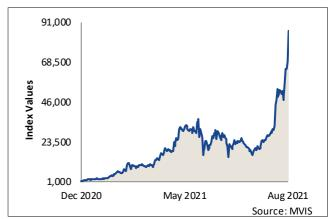


### **CryptoCompare Digital Assets Indices**

### MVIS CryptoCompare Solana VWAP Close (MVSOLV) Month-To-Date Performance: 266.16%



MVIS CryptoCompare Solana VWAP Close (MVSOLV) Year-To-Date Performance: 8559.84%



All index values are rebased to 1,000. Data as of 31 August 2021.

MVIS Indices are licensed to underlie financial products. Detailed information can be found under licensing on our website.

#### **Media Contact**

Eunjeong Kang, MV Index Solutions +49 (0)69 4056 695 38 media-enquiries@mvis-indices.com

#### **Note to Editors:**

MV Index Solutions GmbH (MVIS®) develops, monitors and licenses the MVIS Indices, a selection of focused, investable and diversified benchmark indices which are especially designed to underlie financial products. MVIS Indices cover several asset classes, including hard assets and international equity markets as well as fixed income markets. Approximately USD 31.68 billion in assets under management are currently invested in financial products based on MVIS Indices. MVIS is a VanEck company.