


# **MVIS ANNOUNCES BEST PERFORMING INDICES IN MAY**

Frankfurt (1 June 2016) – MVIS today announced the top performing MVIS Indices during May 2016 for the following index categories: MVIS Hard Assets/Sector Indices, MVIS Country Indices, MVIS Australia Indices, MVIS Long/Short Equity Indices, MVIS Bond Indices and MVIS GDP Indices.

## **MVIS Hard Assets and Sector Indices**



**MVIS US Listed Semiconductor 25 Index (MVSMHTR)** 

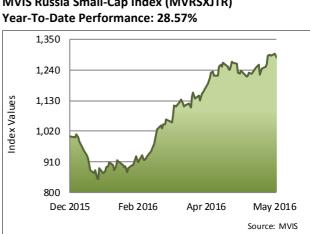


The Index is licensed.

# **MVIS Country Indices**



#### **MVIS Nigeria-Focused W-Africa Index (MVLGOSTR)** Month-To-Date Performance: 3.35%



# **MVIS Russia Small-Cap Index (MVRSXJTR)**

The Index is licensed.

#### **MVIS Global Junior Gold Miners Index (MVGDXJTR)** Year-To-Date Performance: 76.06%





#### **PRESS RELEASE**

# **MVIS Australia Indices**

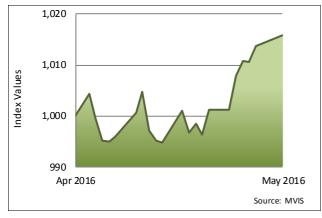
#### MVIS Australia Banks Index (AUD) (MVMVBTR) Month-To-Date Performance: 7.18%



The Index is licensed.

# **MVIS Long/Short Equity Indices**

#### MVIS Asia (Dev) Long/Short Equity Index (MVLSDATR) Month-To-Date Performance: 1.58%



#### MVIS AU Jr. Energy & Mining Index (AUD) (MVMVETR) Year-To-Date Performance: 25.58%



The Index is licensed.

#### MVIS EM Long/Short Equity Index (MVLSEMTR) Year-To-Date Performance: 2.67%

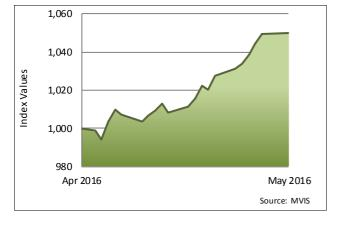




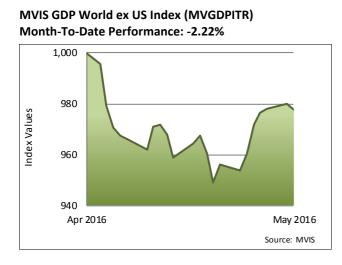
#### **PRESS RELEASE**

# **MVIS Bond Indices**

MVIS Altman N. Am. Defaulted Bond Index (MVRCDE) Month-To-Date Performance: 5.02%



#### **MVIS GDP Indices**



MVIS GDP Africa Index (MVAFKTR) Year-To-Date Performance: 13.26%

1,250



The Index is licensed.

All index values are rebased to 1000. Data as of 31 May 2016.

MVIS Indices are licensed to underlie financial products. Detailed information can be found under <u>licensing</u> on mvis-indices.com.

#### MVIS Altman N. Am. Distressed Bond Index (MVRCDI) Year-To-Date Performance: 22.35%



# **PRESS RELEASE**



Contact

Bettina Hessler, MV Index Solutions +49 (0)69 4056 695 22 <u>bettina.hessler@mvis-indices.com</u>

#### Note to Editors:

MVIS develops, monitors and licenses the MVIS Indices, a selection of focused, investable and diversified benchmark indices which are especially designed to underlie financial products. MVIS Indices cover several asset classes, including hard assets and international equity markets as well as fixed income markets. Approximately USD 10 billion in assets under management are currently invested in financial products based on MVIS Indices. MVIS is a VanEck company.