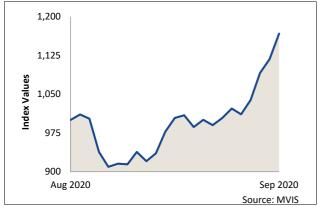


### **MVIS ANNOUNCES BEST PERFORMING INDICES IN SEPTEMBER 2020**

Frankfurt (1 October 2020) – MV Index Solutions GmbH (MVIS®) today announced the top two performing MVIS/BlueStar Indices during September 2020 for the following index categories: Hard Assets/Sector Indices, Country Indices, Australia Indices, Bond Indices and CryptoCompare Digital Assets Indices.

#### **Hard Assets and Sector Indices**

# BlueStar Solar Energy Industry Index (BSOLRNTR) Month-To-Date Performance: 16.70%



The Index is licensed.

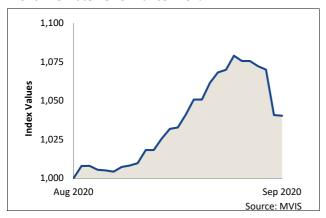
# BlueStar Solar Energy Industry Index (BSOLRNTR) Year-To-Date Performance: 117.67%



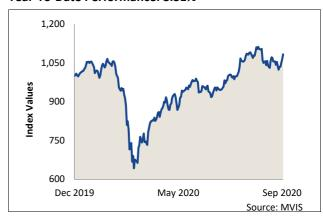
The Index is licensed.

### **Country Indices**

# MVIS Kuwait Index (MVKUWTTR) Month-To-Date Performance: 4.04%



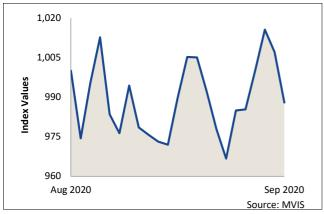
#### Solactive-BlueStar Israel Gl. Exposure Index (IGEINTR) Year-To-Date Performance: 8.31%





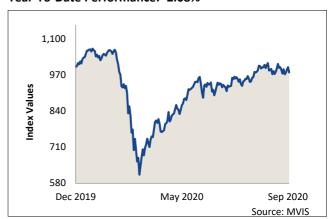
### **Australia Indices**

# MVIS Australia A-REITs (AUD) Index (MVMVATR) Month-To-Date Performance: -1.20%



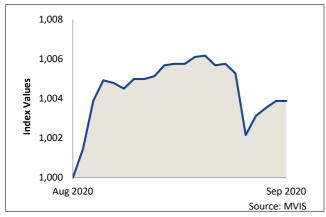
The Index is licensed.

### MVIS Australia Small-Cap (AUD) Index (MVIDDTR) Year-To-Date Performance: -2.08%



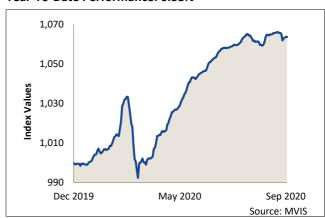
### **Bond Indices**

### BlueStar Israel Gov. USD Bond Index (BIGUBND) Month-To-Date Performance: 0.39%



The Index is licensed.

### BlueStar Israel Gov. USD Bond Index (BIGUBND) Year-To-Date Performance: 6.38%



The Index is licensed.

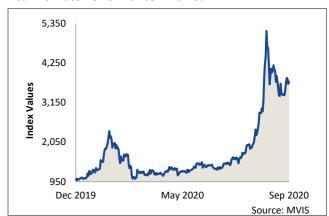


### **CryptoCompare Digital Assets Indices**

MVIS CryptoCompare Monero Index (MVXMR) Month-To-Date Performance: 6.12%



MVIS CryptoCompare NEM Index (MVXEM) Year-To-Date Performance: 273.75%



All index values are rebased to 1000. Data as of 30 September 2020.

MVIS Indices are licensed to underlie financial products. Detailed information can be found under <u>licensing</u> on our website.

#### **Contact**

Séverine Thäsler-Jäger, MV Index Solutions +49 (0)69 4056 695 53 media.europe@mvis-indices.com

#### **Note to Editors:**

MV Index Solutions (MVIS) develops, monitors and licenses the MVIS Indices, a selection of focused, investable and diversified benchmark indices which are especially designed to underlie financial products. MVIS Indices cover several asset classes, including hard assets and international equity markets as well as fixed income markets. Approximately USD 18.29 billion in assets under management are currently invested in financial products based on MVIS Indices. MVIS is a VanEck company.