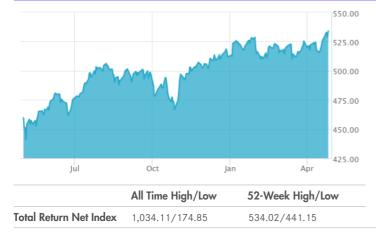
🕅 MarketVector Indexes

MVIS® US Business Development Companies Index

The MVIS® US Business Development Companies Index (MVBDC) tracks the performance of the largest and most liquid Business Development Companies that are listed and incorporated in the United States. This is a modified market cap-weighted index, and only includes companies that qualify as a Business Development Company, which means it must be organized under the laws of, and have its principal place of business in the U.S., be registered with the Securities Exchange Commision, and have elected to be regulated as a BDC under the Investment Company Act of 1940. MVBDC covers at least 90% of the investable universe.

Key Features



Size and Liquidity Requirements

Full MCap of at least 150 mln USD. Three month average-daily-trading volume of at least 1 mln USD at a review and also at the previous two reviews. At least 250,000 shares traded per month over the last six months at a review and also at the previous two reviews.

Pure-Plav

Includes only BDC companies.

Diversification

Company weightings are capped at 20%.

Review

Quarterly.

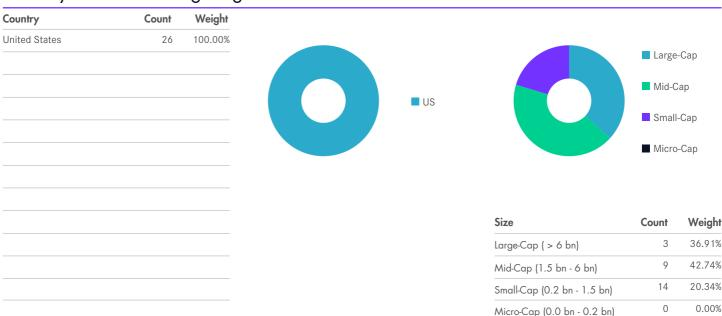
Index Data

INDEX PARAM	IETERS		
Launch Date	19 Jun 2023	Components	26
Туре	Sector	Volatility (250 days)	11.74
Currency	USD	Full MCap bn USD	60.97
Base Date	29 Jun 2007	Float MCap bn USD	57.61
Base Value	1,000.00	Correlation* (250 days)	0.00

FUNDAMENTALS*		ANNUALISED PERF	ORMANCE*
Price/Earnings Trailing	8.78	1 Month	2.62%
Price/Book	1.01	1 Year	18.27%
Price/Sales	4.32	3 Years	0.29%
Price/Cash Flow	9.74	5 Years	0.38%
Dividend Yield	9.95	7 Years	-3.66%
* as of 31 Mar 2024		* Total Return Net Index	x

as of 31 Mar 2024

Country and Size Weightings

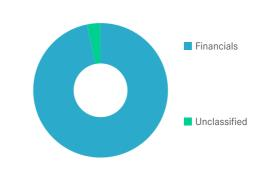


MarketVector Indexes

MVIS® US Business Development Companies Index

Sector Weightings

Sector	Count	Weight
Financials	25	96.78%
Unclassified	1	3.22%



Index Components

Top Components by Weight	Country	Weight
ARES CAPITAL CORP	US	19.64%
BLUE OWL CREDIT ADVISORS	US	12.63%
FS KKR CAPITAL CORP	US	12.38%
GOLUB CAPITAL BDC INC	US	4.78%
BLACKSTONE SECURED LENDING FUND	US	4.64%
MAIN STREET CAPITAL CORP	US	4.61%
HERCULES CAPITAL INC	US	4.49%
SIXTH STREET SPECIALTY LENDING	US	3.77%
PROSPECT CAPITAL CORP	US	3.47%
MORGAN STANLEY DIRECT LENDING FUND	US	3.22%
GOLDMAN SACHS BDC INC	US	3.06%
OAKTREE SPECIALTY LENDING CORP	US	2.97%
Subtotal		79.66%

Best Performing Components	YTD	1 Day
SIXTH STREET SPECIALTY LENDING	3.00%	2.60%
GOLUB CAPITAL BDC INC	18.65%	2.17%
TRINITY CAPITAL INC	8.12%	2.02%
SLR INVESTMENT CORP	6.04%	1.70%
BLACKROCK TCP CAPITAL CORP	-9.69%	1.61%

Worst Performing Components	YTD	1 Day
MORGAN STANLEY DIRECT LENDING FUND	6.36%	-0.37%
CAPITAL SOUTHWEST CORP	12.14%	0.39%
GLADSTONE INVESTMENT CORP	2.58%	0.42%
FS KKR CAPITAL CORP	0.71%	0.52%
PROSPECT CAPITAL CORP	-8.19%	0.57%

Symbols

	Symbol	ISIN	WKN	Sedol	Bloomberg	Reuters	Telekurs
Price Index	MVBDC	DE000SL0G6G1	SL0G6G	BRRFH72	MVBDC	.MVBDC	127100450
Total Return Net	MVBDCTR	DE000SL0G6H9	SL0G6H	BRRFHZ0	MVBDCTR	.MVBDCTR	127100456
Total Return Gross	MVBDCTRG	DE000SL0G6J5	SL0G6J	BRRFJ21	MVBDCTRG	.MVBDCTRG	127100458

For further information visit www.marketvector.com

Nothing on this factsheet shall be considered a solicitation to buy or an offer to sell a security, or any other product or service, to any person in any jurisdiction where such offer, solicitation, purchase or sale would be unlawful under the laws of such jurisdiction. Neither MarketVector Indexes GmbH nor any of its licensors makes any warranties or representations, express or implied, to the user with respect to any of the data contained herein. The data is provided for informational purposes only, and the Company shall not be responsible or liable for the accuracy, usefulness or availability of any information transmitted or made available through it. The MarketVectorTM family of indexes (MarketVectorTM, Bluestar[®], MVIS[®]) is protected through various intellectual property rights and unfair competition and misappropriation laws. MVIS[®] is a registered trademark of Van Eck Associates Corporation that has been licensed to MarketVector Indexes GmbH. MarketVectorTM and MarketVector IndexesTM are pending trademarks of Van Eck Associates Corporation. BlueStar[®], BlueStar Indexes[®], BlGI[®] and BlGITech[®] are trademarks of MarketVector Indexes GmbH. You require a licence to launch any product whose performance is linked to the value of a particular MarketVectorTM Index and for all use of the MarketVectorTM name or name of the MarketVectorTM Index in the marketing of the product.